



INSTRUCTIONS How do I buy ROC Token?

Rocksolid Estate AG works together with the EU-wide MiFID II-licensed broker EQUITO. Below you will find a detailed step-by-step guide on how to acquire the ROC Token and participate in all properties of Rocksolid Estate AG.



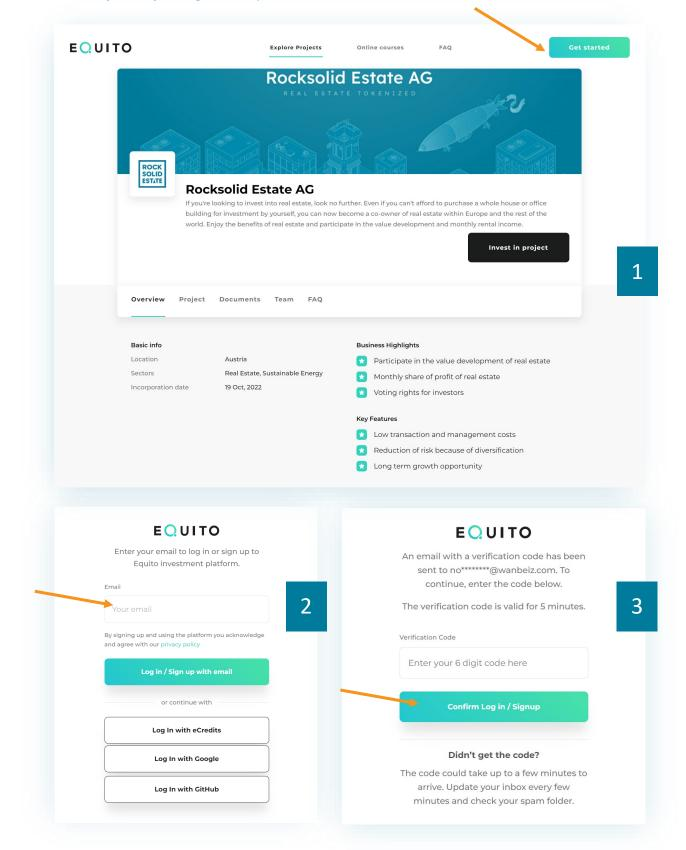
The following link will take you to the investment page of Rocksolid Estate AG on the website of our broker Equito.



1. SIGNUP



Before you can buy ROC token, you must first register with your email address with our broker Equito. To do this, click on the "Get Started" button and enter the same your e-mail address you used before for the Rocksolid Signup. You will then receive a 6-digit code that you can use to log in. For security reasons, you will receive a new code sent to your e-mail address every time you log in to Equito.

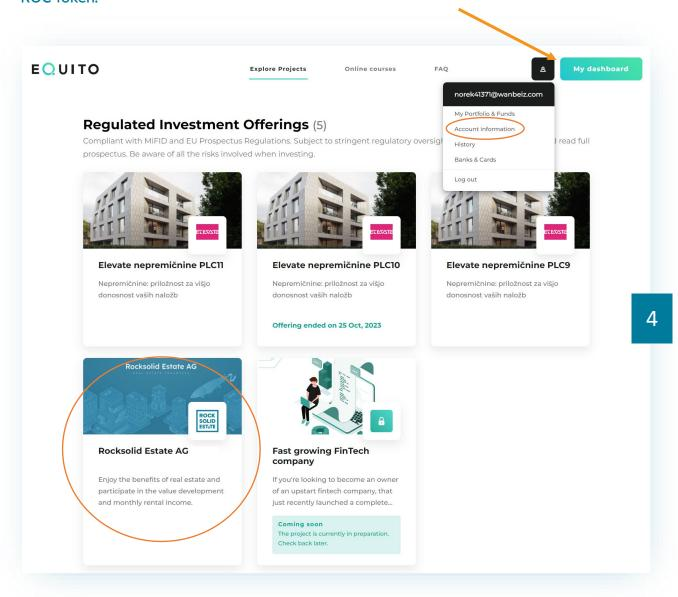


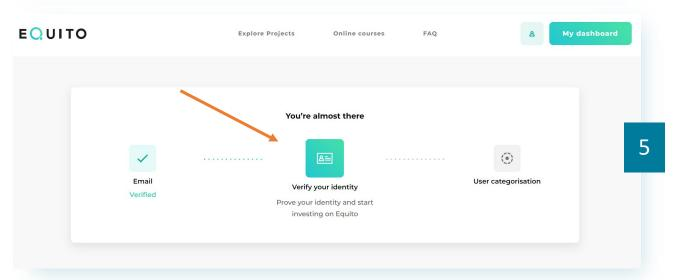


2. VERIFICATION



After logging in, you can verify your identity under "Account Information". This "Know your Customer" (KYC) process is necessary for legal reasons in order to be able to purchase the ROC token.



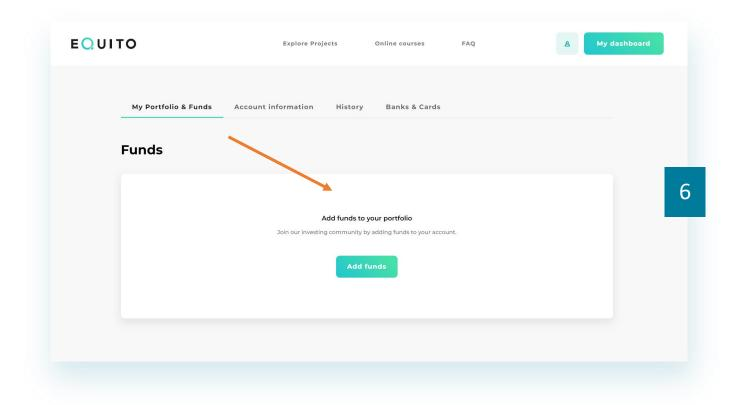




3. FUND ACCOUNT



Once your Equito account has been verified, you can top up your capital account on Equito and then buy the ROC token. To do this, navigate to "My Dashboard" after logging in and click on the "Add Funds" button.

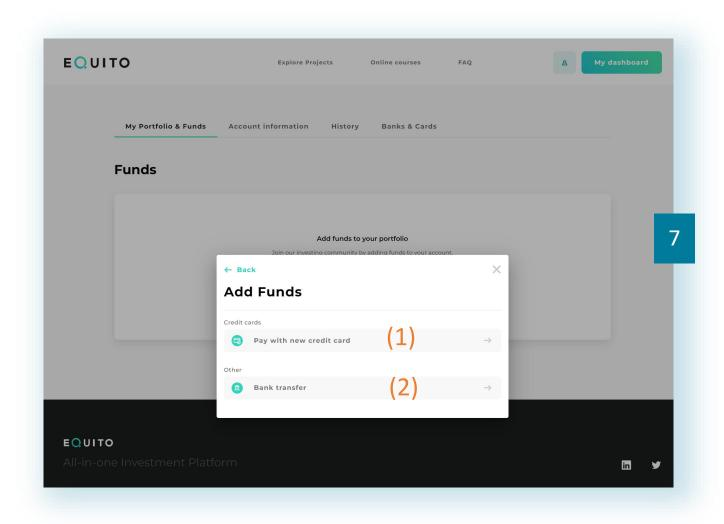




3. FUND ACCOUNT - Select payment method



After you have clicked on "Add Funds", you can decide whether you want to deposit by credit card (1) or bank transfer (2). If you want to deposit by credit card, click on "Pay with new credit card". To deposit via bank transfer, click on the "Bank transfer" field. Due to the high credit card fees, we recommend paying by bank transfer.

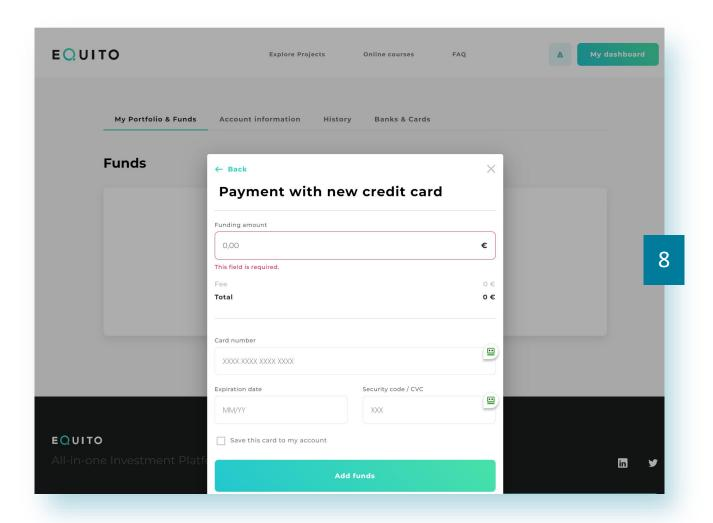




3. FUND ACCOUNT with credit card



When depositing by credit card, you must follow the instructions on the screen and enter your credit card number (which you can save for next time - don't worry, the data is encrypted). Credit card payments are also subject to a fee that Equito must pay to the credit card service provider (Mastercard, VISA, etc.).

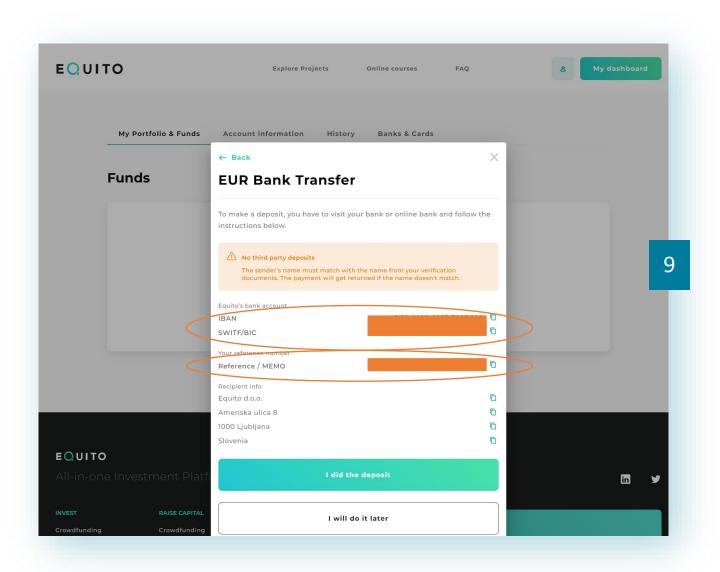




3. FUND ACCOUNT with wire transfer



You can make bank transfers in EUR by transferring money from your bank account to the IBAN below. It is important to enter the "Reference/MEMO" number displayed in Equito as the payment reference so that the bank transfer arrives in your Equito account.





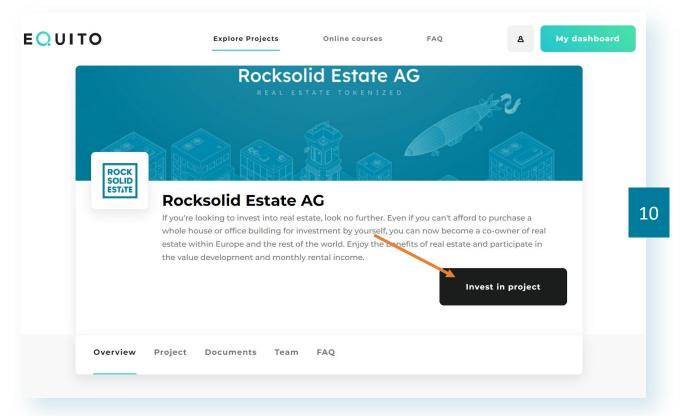
4. BUY ROC TOKEN



Once you have topped up your account with our broker Equito, you can purchase the ROC token via the Equito platform. Firstly, click on the following link to access the Rocksolid Estate AG investment page.

https://rocksolidestate.com/invest

Then click on the "Invest in Project" button





4. BUY ROC TOKEN



You can now see how much capital you have available on Equito for an investment. You can then enter your desired investment amount.

